



THE BEST CAR JUST GOT BETTER

Irrigation Products International is the proud distributor of the world renowned Yamaha Golf Car, well known for being the most technologically advanced vehicle available in "Golf Transportation" today. Yamaha Golf car is not only the superior in Technology, Design, Safety and Driving comfort, it is also the best value for your money.

Golf is not just about playing the game; it's a complete lifestyle, of health, fitness and camaraderie.







High Performance & Technology

PDA-based diagnostics & programming

A common PDA with an infrared wireless connection allows for communication with the motor control unit on The Drive®. In addition, it enables customization of the speed and regenerative braking using 25 settings to match your course and terrain. It stores and displays battery and vehicle data such as Amp hours, miles/rounds as well as diagnostic and troubleshooting information, helping you to get peak performance and get maximum profitability from your fleet.



YAMAHA

Culling

Reliable, Efficient & Superior Electric Car

The all new Cruise features bold new colors and new body styling, It's more luxurious, and offers more value than ever. And as if that weren't enough, we've built in new features and accessories designed specifically for your player's comfort and convenience – in fact, after your players experience the difference, they won't want to play without it.

Curre

The Yamaha Golf car is the in-demand car at golf courses across the world. Featuring ample

leg room, the most comfortable seats in the industry, the biggest bagwell and a smart

sporty design, the car is an ideal fit at any Golf course.

Our Strengths

4 REASONS AT LEAST

- LEADING THE INDUSTRY IN EVERYTHING WE DO We just want to be the best at everything we do: designing products, making products and serving the customers who buy our products
- YAMAHA PRODUCTS ARE RECOGNIZED THE WORLD OVER FOR SUPERIOR QUALITY in design, technology, craftsmanship and customer-oriented services
- YAMAHA IS NUMBER ONE BRAND IN THE AUTOMOTIVE INDUSTRY
- MOST COMPETITIVE PRICE, coupled with unparalleled features, makes YAMAHA THE BEST CHOICE FOR YOU



YAMAHA

QUALITY & STYLE

- Luxury Design
- Largest & most comfortable seats in the industry

1

Automotive Style Dash



TECHNOLOGY

- Yamaha-built smart charger & Motor Control Unit for maximum efficiency
- Shock absorbing bumper for enhanced protection
- Independent front suspension



RELIABILITY

- Lowest Maintenance Cost in the Industry
- All India Service Network
- Spare Parts Backup

Features



Best occupant space of any Golfcar

The widest seat in the industry is designed to accommodate occupants of different heights and sizes. Its made of pure, supple foam bonded to a seamless, durable vinyl backed cover and its polypropylene seat base won't sag, rot or warp despite daily abuse and repeated washings.



Most Powerful 48V Motor with Yamaha Genius2 PDA

The high power to briskly climb uphill favorably similar to gasoline engine model. On downhill, the speed is controlled by the built-in regenerative brake system fitted as standard for returning the energy back to the battery.



Climaguard TopTM with Dual

Our sun top is wider and extends farther in the front for maximum occupant protection, and it's longer in the rear to give maximum protection without interfering with the clubs. It is the only one in the industry that has 360° double rain channel, and its integrated water drain system has an exclusive clogproof design.



Easiest to use, near the driver. And stvlish like automobile Large storage capacity with good access without

affecting the driving space - this is an ideal Dashboard.



Best Front & Rear Bumpers in the Industry

You know and we know: things happen out there. So we made our bumpers with thicker walls and textured surfaces to withstand mishaps. They're the same height front and rear to minimize damage. They release air on impact; in fact, they're 5 mph rated.



Independent Front Suspension

Automotive-inspired fully independent front suspension systems offer the smoothest ride available in a golf car. You always know luxury when you feel it.

Climbing Ability



20° 20° 8 Km/h

Yamaha golf car is manufactured under the strict regulation of



Comparison Factors

Yamaha | Cruise

Other Brand 1

Other Brand 2







Length	2,400mm	(94.5in)
Width	1,190mm	(47in)
Height	1,740mm	(68.5in)
Wheelbace	1,670mm	(65.7in)
Dry Weight	259kg	(571lb)

24 cm

R6 cm

30 cm

Length	2,395mm	(94.3in)
Width	1,200mm	(47.25in)
Height	1,790mm	(70.5in)
Wheelbace	1,640mm	(65.5in)
Dry Weight	270kg	(595lb)

Length	2,324mm (91.5in)
Width	1,200mm (47.25in)
Height	1,740mm (68.5in)
Wheelbace	1,664mm (65.5in)
Dry Weight	270kg (596lb)

Inner Space



2 cm

3

86 cm

28 cm

25 cm



Sun-Top



Hand Grip



Dash Board



Other Brand 1

Other Brand 2

Rear Basket




Bag-Well







Front Suspension



YAMAHA FOOD & BEVERAGE UNIT

SYAMAHA

Designed to be irresistible, It attracts golfers and their wallets

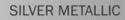
A welcome site to any golfer, our Fairway Lounge is built to refresh not only your customers but also your bottom line. This low maintenance high profit machine is equipped with so many convenient features all you need to do is to stock it and go.

Colour Options





WHITE SOLID





LIGHT YELLOWISH GRAY METALLIC



DEEP RED METALLIC





DARK GRAYISH GREEN METALLIC

DARK PURPLISH BLUE METALLIC



OUR NEW TECHNOLOGY LEADS THE INDUSTRY

Our QuieTech EFI cars, now equipped with Independent Rear Suspension, are the quietest, most comfortable on the market. PowerTech AC cars prioritize energy efficiency while offering all the power you need - rapid acceleration, smooth uphill climb, and exceptional battery strength and endurance. With our quiet gas cars boasting a 261-mile range and our electric cars wielding an industry-leading 6.5 horsepower motor, making a decision between the two simply comes down to preference. Either way, the choice is yours.

ACCESSORIES



Side Mirror

The 4-1/8" x 7-3/4" convex mirror comes with 3/4" and 1" bar clamps to fit many golf cart models. Breakaway feature helps eliminate damage. Made with durable ABS plastic. Ball-and-socket joint for easy adjustment. Fits either right or left side.



Light Kits Customize the Cruise with these sealed halogen headlights and taillights.



5 Panel Mirror Kit

See everything going on behind you with this sleek style 5-panel rear view mirror kit. Includes all necessary mounting hardware.



Club & Ball Washer Includes necessary universal mounting hardware to mount on either the left or the right side. Fits side by side with Sand Bottle.



Cooler Kit

Black roto-molded, single-wall construction with attached flip-up lid. Comfortably holds up to six soft drink cans or four 16.9 oz. water bottles with ice. Easily removed and portable using the attached handle. Comes with all necessary mounting hardware to install on either left or right side. Fits side by side with the Sand Bottle.



Sand Bottle Kit

Includes necessary universal mounting hardware to mount on either the left or the right side. Fits side by side with either the Sand bucket, Six-pack Cooler or Club and Ball Washer.




Rain Cover


The Yamaha Over-the-Top Enclosures has been precision engineered for a custom fit for each sun top. Features an over-the-top, trackless style design.

	2 Seater	Food & Beverage Unit
SPECIFICATIONS		
Drive System	DC Shunt Wou	I Ind / AC Motor
Seating Capacity	2 Pe	rsons
Overall Length	2380 mm 2995 mm	
Overall Width	1200 mm	
Overall Height (With Sun top)	1785 mm 4Ply / 1804 mm High Wheel	1900 mm 4Ply / 1919 mm High Wheel
Overall Height (Without Sun top)	1195 mm 4Ply / 1214 mm High Wheel	1755 mm 4Ply / 1774 mm High Wheel
Wheel Base	1640 mm	2240 mm
Front Wheel Tread	870 mm	
Rear Wheel Tread	980 mm	
Minimum Ground Clearance	105 mm 4Ply / 124mm High Wheel	
Frame	Robotic welded automotive ladder-style steel frame protected with a multi-step full immersion phosphate treatment, electro-deposition epoxy-based coating and an electrostatic applied polyester.	
Body	Thermoplastic olefin, 2-part top coat of automotive-grade polyurethane	
Front Suspension	Fully independent automotive-style strut suspension	
Rear Suspension	Swing arm with coil springs	
Brakes	Self adjusting rear drum	
	465 kg DC/ 474 kg AC (GS BV 150Z 12 VOLT X 4 PCS)	630 kg DC/ 639 kg AC (GS BV 150Z 12 VOLT X 4 PCS)
Dry Weight (With Batteries)	453 kg DC/ 462 kg AC (T-105 12 VOLT X 4 PCS)	622 kg DC/ 631 kg AC (T-105 12 VOLT X 4 PCS)
	479 kg DC/ 480 kg AC (T-875 8 VOLT X 6 PCS)	648 kg DC/ 657 kg AC (T-875 8 VOLT X 6 PCS
	529 kg DC/ 530 kg AC (T-1275 6VOLT X 8 PCS)	698 kg DC/ 707 kg AC (T-1275 6VOLT X 8 PCS
	GS BV 150Z 12 VOLT X 4 PCS	
Batterles	T-1275 12 VOLT X 4 PCS	
	T-875 8 VOLT X 6 PCS	
	T-105 6VOLT X 8 PCS	
Voltage Rating	48 Volt	
Output Rating	3.5 HP (2.6 kw) Make: HITACHI DC / 6.7 HP (5.0 kw) Make: HITACHI AC	
Charger	Stationery Constant Current Charger Make: DELTA-Q	
Maximum forward speed (Adj)	24 km/h	
Turning Radius	2.8 metre	3.9 metre
Parking Brake	Pedal Brake	
Tire Size	18.00x8.50-8.00 4 ply / 19.50x6.50-12.00 High Wheels	
Steering	Rack and Pinion	
Windshield	Fold-Down Clear Windshield	
Warranty	1 Year	

SERVICE NETWORK



OUR CLIENTS





ABOUT US

Irrigation Products International (IPI) was incorporated in 1993 with a view to providing State-of-the-art products and comprehensive solutions to support Golf Courses, Sports Grounds, Landscape and Beautification of outdoor environment. IPI is well-resourced with a track record that we are proud of. We have earned a reputation for innovative and durable products, carefully sourced from around the world. This quality products range is fully backed up by IPI's reliable, results-oriented service.

Our major business profile includes the Supply of Electric Vehicles (Golf cars) in various configurations to meet the requirements of golf courses, resorts and commercial institutions. IPI has a team of highly trained & skilled employees, selected for the depth of their industry expertise and commitment to the company's service ethic. They receive regular, ongoing product and skills training to ensure that IPI people are always equipped to anticipate and meet customer needs.



NATIONAL DISTRIBUTOR & SERVICE PROVIDER ALL OVER INDIA Irrigation Products International (P) Ltd.

4/112, East Coast Road, Neelankarai, Chennai - 600 115, INDIA Phone: 044 - 24494387 / 389 | Mobile: Mr. Sivakumar +91 93451 71495 Email: golfcar@ipi-india.com / sales@ipi-india.com Website: www.golfcart.net.in / www.ipi-india.com